
JR RAIL PASS FOR CENTRAL JAPAN!!

Centering the Alpine Route, you can enjoy a grand tour around Gifu and Nagano area from Nagoya!

Unlimited rides on JR local and limited express trains along the route as well as all transportations of the Alpine Route!







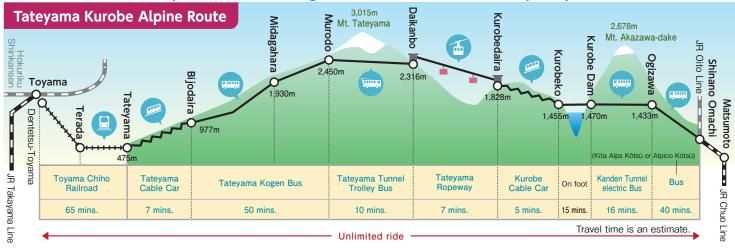





Alpine-Takayama-Matsumoto Area Tourist Pass

Valid for 5 consecutive days Adults ¥23,800 Children ¥11,900

This single pass will allow unlimited rides on the Alpine route and JR conventional lines including limited express trains offering safe, comfortable, fast and prompt service!



· Congestion is expected along the Alpine Route during the Yuki-no-Otani (Snow Wall) season between April and June, and waiting time may be required before using some types of route transportation. * When taking any form of transport between Tatevama and Ogizawa, take this ticket to the counter at Tatevama or Ogizawa Station and receive a "boarding pass" to use the transport on that route. ·Baggage delivery service available between Toyama area and Shinano Omachi area (additional charge required).



A diagram indicating the available JR lines, the Alpine Route and tourist spots. Separate admission and access fees to the attractions shown in the diagram may be required.

✓ Reserved seats on ordinary trains of JR conventional lines are usable up to 4 times!

Takayama-

Hokuriku Area

Tourist Pass

Each transportation facility may change its holidays and operating hours without notice. Please see the website of each facility for more information.

Examples of travel time (Using JR limited express Using JR non-limited express)

- ●Nagoya Gifu : about 20min (JR)
- •Gifu Gero : about 1h 20min (JR)
- ●Gero Takayama : about 45min (JR)
- ●Takayama Toyama : about 1.5h (JR)

- Shinano Omachi Matsumoto : about 1h (JR)
- Matsumoto Narai : about 50min (JR)
- ■Narai Kiso Fukushima : about 20min (JR)
- ●Kiso Fukushima Nagiso : about 20min (JR)
- ■Nagiso Ena : about 50min (JR)
- ●Ena Nagoya: about 1h 10min (JR)
- ●Nagoya Takayama : about 2.5h (JR)
- ●Nagoya Matsumoto : about 2h (JR)

Other JR Tourist Passes

For more information https://touristpass.jp

Mini





You are required a passport with a "Temporary Visitor" stamp/sticker given during entry to Japan in order to redeem an MCO (exchange order) for this product purchased outside of Japan, or to purchase this product within Japan.







